



Presenting Banimmo



AGENDA

Business model

Focus on sustainable do
 Portfolio description ar lu
 Financial management
 Forecasts and goals for 2012

luation

BANIMMO IN NEITHER A REIT NEITHER A PURE DEVELOPER

- Property company generating both capital gains and a diversified base of recurrent income
 - Neither plain real estate investment company (REIT), neither pure developer
 - Specialized in the repositioning of under-managed assets and the development of sustainable built-to-suits
 - Focus on value-add assets, with technical, commercial or financial upgrading potential
 - Income coming mainly from two sources:
 - Capital gains from 'asset redevelopment' and built-to-suits
 - Recurrent income
 - > Rental income from diversified tenant base
 - > Operational income from ownership and management of conference centers
 - > Financial income from stake in listed REIT Montea
 - Fee income
 - => Recurrent income covering general and financial expenses: no cash flow squeeze

Banimmo is not a REIT

- Fully liable to corporate tax but in practice very low effective tax burden. Historically, yearly tax paid of on average 200-500 k€
- Actively involved in property redevelopment and development



DIVERSIFIED PORTFOLIO IN DIFFERENT STAGES

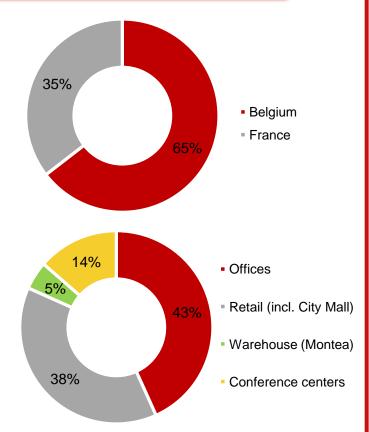
Diversified real estate portfolio

- Geographically:
 - Belgium
 - France
 - Luxemburg
- Type of segment:
 - Offices
 - Retail
 - Conference centers
- At different phases of the repositioning process :
 - Pre-development
 - Under development
 - Development finished

Real estate strategy

- Rotation period between 5 and 7 years, which explains why Banimmo's portfolio is made of assets at different phases of the repositioning process
- Medium-sized projects: achieve diversification (+/- 75% in the € 10 -25 Mio range)





LOW HOLDING DURATION

 Like a developer, Banimmo has a low holding duration and succeeds in generating high capital gains and IRR's on the assets it repositions

Name building	Type of building	Size	Disposal date	Number of years of detention	IRR	Capital gain (margin)/m²*	Repositioned
Lozana	Offices	7,000 m²	Dec. 2011	11 years	16%	352 €/m²	Yes
Saran I	Retail	2,300 m²	Dec. 2011	4,5 years	9%	-81 €/m²	No
Antwerp Expo	Exhibition hall	22,635 m²	Jul. 2011	4,25 years	13%	-54 €/m²	No
Clamart	Retail	8,000 m²	May 2011	4 years	37%	475 €/m²	Yes
Kruger Park	Retail	12,700 m²	Dec. 2009	10 years	34%	468 €/m²	Yes
Sirius (Mobistar)	Offices	29,500 m²	Nov. 2009	8,5 years	45%	528 €/m²	Yes
Brouckère Tower	Offices	32,700 m²	2006/2007	7 years	29%	534 €/m²	Yes

* Rental income stream not included and excluding brokerage costs



FINANCIAL TARGETS

Finanical targets

Target IRR (post tax-post leverage) on individual investments >15%

Lozana	Saran I	Antwerp Expo	Clamart	Kruger Park	Sirius (Mobistar)	Brouckère Tower
16%	9%	13%	37%	34%	45%	29%

• Overall financial leverage <65%

Key ratios	31/12/2007	31/12/2008	31/12/2009	31/12/2010	31/12/2011
Fin debt/Total assets	21.0%	51.3%	46.3%	60.0%	57.5%

 Ratio recurring income divided by total cost (SG&A and Financial charges) >1 in order to avoid cash squeeze

Key ratios	31/12/2007	31/12/2008	31/12/2009	31/12/2010	31/12/2011
Recurrent income/ (SG&A and Fin. charges)	100.4%	119.3%	112.8%	103.0%	102.5%



BUSINESS MODEL: PROPERTY REPOSITIONNING – CASE STUDY

Case : Property repositioning Electrolux

Location

Brussels Decentralized

Specifications

- Previous surface: 6,350 m²
- Current surface extended to 8,242 m²

Tenant

- Electrolux (100%)
- Fixed 9 years leasing contract (possible extension up to 12 years)
- Annual instalment of €1.6M

Acquisition and renovation

- Acquisition in December 2004, fully occupied, based on initial yield of 14.3%
- Previous tenant has been moved to other building of the portfolio of Banimmo in July 2010
- Start in August 2010 of heavy renovation of existing building and creation of new wing
- Renovation in different phases and last phase completed in 06/2011
- High environmental standards (E-level of E60)



Before renovation



After renovation



BUSINESS MODEL: BUILT-TO-SUITS – CASE STUDY

Case study: Built-to suit for Mobistar

Location

Evere (next to NATO)

Specifications

- Area of 43.600m²
- 3 buildings with a total surface of 24.200 m²

Acquisition

- Date: 2000
- Amount: €14.1 mio
- During first years, buildings were rented to Honeywell

Renovation/repositioning

- Complete repositioning of the site
 - Renovation of the 1st building (Da Vinci H3) and rented to the European Commission with a long term lease contract
 - Demolition of 2nd building (Da Vinci H4) and construction of the new headquarters of Mobistar (+/-30.000 m²), with a delivery date in the second half year of 2009, and with a long term lease agreement. The gross rental income amounts to €4 4.5 m. The building was sold in 2009 at an asset value of €70 mio, generating an IRR of 45%
 - Complete renovation of 3th building (Da Vinci H5) that is now fully occupied.



Before renovation



After renovation



AGENDA

Business model

Focus on sustainable developments

Portfolio description an

luation

Financial management

Forecasts and goals for 2012
 Tao Restaurant

CLEAR FOCUS ON SUSTAINABLE DEVELOPMENT

The development of sustainable buildings is a long term strategy for Banimmo

2009	Delivery of the new headquarters of Mobistar (built-to-suit): This building meets the highest standards of energy efficiency, achieving an exceptional E-level of E79
2010	Complete renovation/ repositioning of the Arts 27 building. The obtained E-level is E79
2011	Repositioning of an old building into a new sustainable building that hosts the new headquarters of Electrolux in Brussels with an E-level of 60
2012	Delivery of the new offices of VMM in Ghent (built-to-suit). The building has an E- level of 68
2012	Signing of a lease-agreement with a financial institution in order to built their new regional headquarters (built-to-suit) with a foreseen BREEAM score of « Very good » or « Excellent »



WHY? IMPACT OF NEW REGULATION ON BUILDING EFFICIENCY

Current and futu	ire maximum E-levels f	or <u>NEW</u> office buildi	ngs in Belgium			
	 2010	07/2011		2012	2014	- → Future
Brussels	E90	E75				······>>>
Flanders	E80			E70	E60	······································
Wallonia	E100		E80			·····>

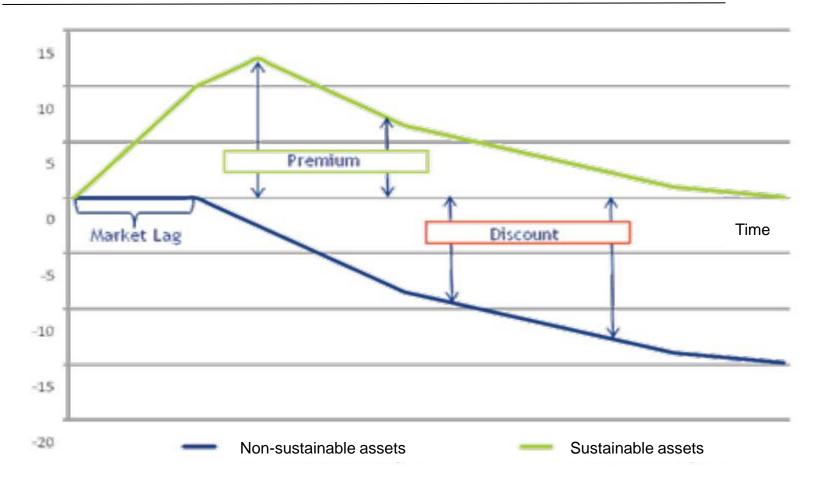
A.In the investment market

- Outdated buildings that are not compliant with new environmental standards will be more difficult to let
- Renovation works will be increasingly subject to environmental compliance. Few investors should be willing or be able to meet those challenges at a competitive cost
- Growing pressure to upgrade existing buildings will increase stock of obsolete buildings
- Increasing number of institutional investors are becoming aware of environmental issues and are adapting their demand to new regulations
- Increasing stock of obsolete assets represents a huge opportunity for Banimmo



WHY? TWO TIER INVESTMENT MARKET IS EMERGING

Possible evolution of rental premium/discount (Source: Joël Gorselé, Petercam - Sven De Bondt, Bopro)





B. In the tenant market

- Stricter regulations on the energy efficiency of buildings (introduction of performance certificates) drives up the demand for sustainable buildings for corporate and public sector occupiers
- Additionally, energy efficiency and corporate image are gradually becoming a major concern for tenants
- Not only the amount of rent, but also the amount of charges has become important in the decision process

Primary energy	Building A (E135)	Building A (E65)	
E value (Brussels)	135	65	
Heating	118 kWh gas / m² / yr	31 kWh gas / m² / yr	
Cooling	16 kWh elec / m² / yr	7 kWh elec / m² / yr	
Auxiliaries	14 kWh elec / m² / yr	7 kWh elec / m² / yr	
Lighting	26 kWh elec / m² / yr	9 kWh elec / m² / yr	
Office / IT use + kitchen	28 kWh elec / m² / yr	28 kWh elec / m² / yr	
Common energy costs (heating, cooling, auxiliaries)	8,87€/m²/yr	3,11€/m²/yr	
Private energy costs (lighting, office use)	6,46 € / m² / yr	4,47€/m²/yr	
Total energy costs	15,3 € / m² / yr	7,6 € / m² / yr	

Difference of energy cost for same building with different E-norm (Source: Banimmo, based on building of +/- 10,000m²)



BANIMMO'S OFFICE PORTFOLIO'S OBSOLESCENCE LEVEL

Name building *	Age (Jones Lang LaSalle classification)	E-level
Athena Business Center	Old	E302***
Alma Court	Modern (10 years)	E135**
Arts 27	New (refurbished in 2009)	E79
Diamond	Modern (10-15 years)	From E139 to E195 **
Raket (Electrolux)	New	E60
Sirius (Mobistar)	New	E74
H5	New (Refurbished in 2010)	E91
North Plaza	New (refurbishment in progress)	E90
Prins B. 5	New (Refurbished in 2010)	E104
Corvettes	Old	E161

* For the office buildings H3, analysis is being performed. For the retail assets, no analysis is currently performed as sustainability issues are less present (depending on tenant, etc)

** Asset plan to improve energy efficiency. Objective for Alma Court is to obtain a E-level of E80

***ABC will be converted into a residential development

Our portfolio is for the major part meeting current investors' demand



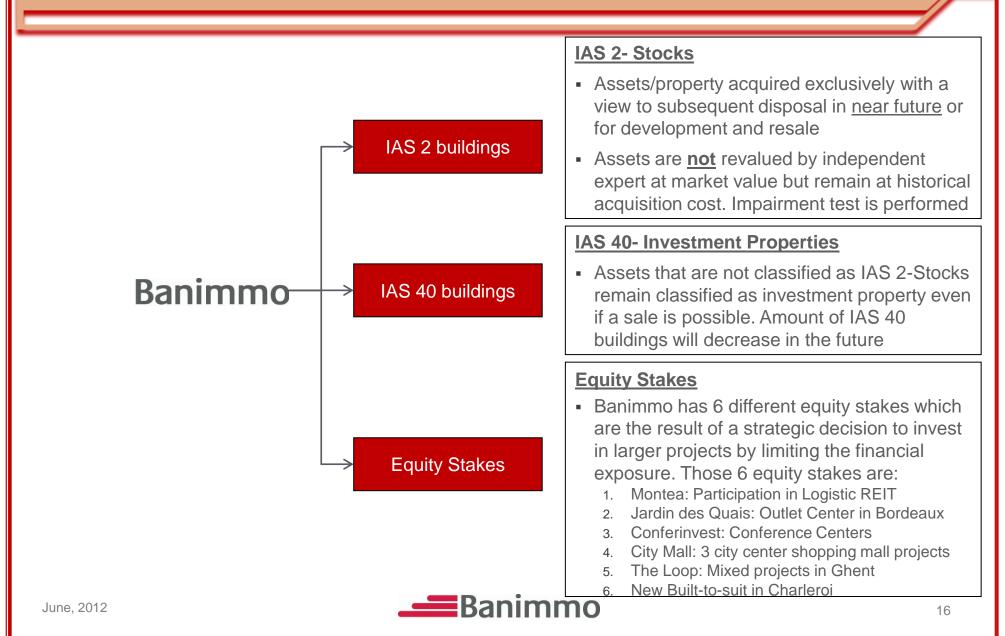
AGENDA

Business model

Focus on sustainable document
 Portfolio description and valuation
 Financial management
 Forecasts and goals for 2012

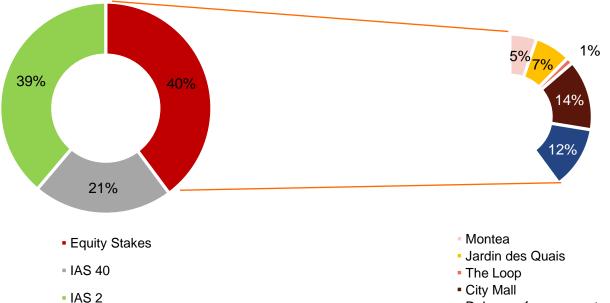
Tao Restaurant

COMPOSITION OF BANIMMO'S PORTFOLIO



COMPOSITION OF BANIMMO'S PORTFOLIO (CONTINUED)

By investment type



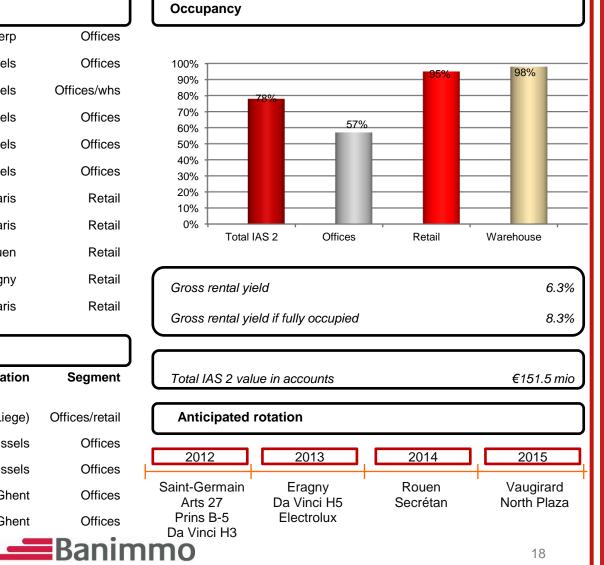
Dolce conference centers



IAS 2 ASSETS - STOCKS

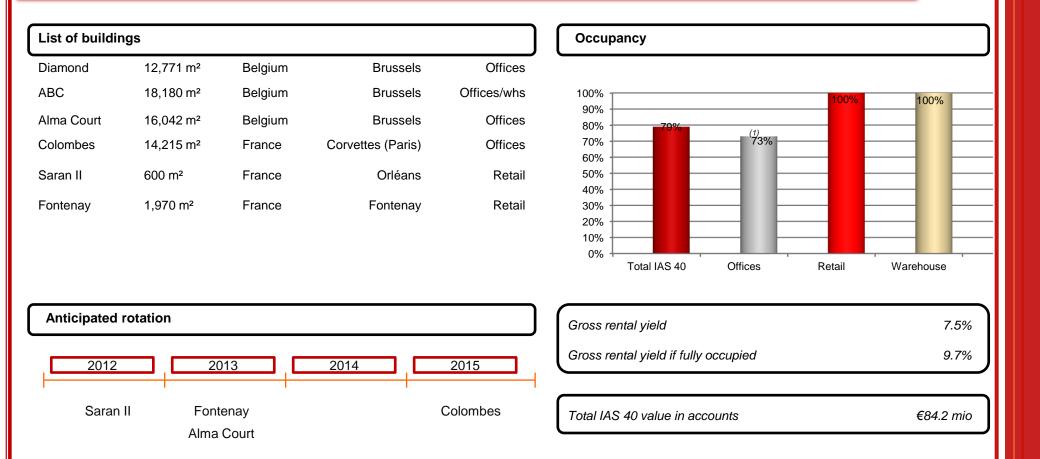
List of buildings				
Prins B. 5	6,492 m²	Belgium	Antwerp	Offices
North Plaza	13,630 m ²	Belgium	Brussels	Offices
Da Vinci H3	12,449 m ²	Belgium	Brussels	Offices/whs
Da Vinci H5	3,785 m²	Belgium	Brussels	Offices
Electrolux	8,242 m²	Belgium	Brussels	Offices
Arts 27	3,734 m²	Belgium	Brussels	Offices
Vaugirard	2,083 m ²	France	Paris	Retail
Marché-Saint-Germain	3,179 m²	France	Paris	Retail
Rouen	2,848 m²	France	Rouen	Retail
Eragny	12,465 m²	France	Eragny	Retail
Secrétan (VEFA)	3,800 m ²	France	Paris	Retail

List of land bank				
Name	Construction potential	Country	Location	Segment
Ans	n.d.	Belgium	Ans (Liege)	Offices/retail
Da Vinci H2	20,000 m²	Belgium	Brussels	Offices
Land Diamond	+/- 10,000 m ²	Belgium	Brussels	Offices
The Loop V5 East	36,000 m²	Belgium	Ghent	Offices
The Loop V3	20,000 m ²	Belgium	Ghent	Offices
				Domin



June, 2012

IAS 40 ASSETS





EQUITY STAKE INVESTMENTS: MONTEA AND JARDINS DES QUAIS

This category includes as of today 6 investments

- 1. Equity participation in Belgian logistic oriented REIT Montea
 - Equity value : €20.8 Mio
 - Dividend: € 1.53 Mio
 - No shareholder's agreement \rightarrow quasi cash

2. Jardins des Quais (Bordeaux – France)

- 50% stake with Affine since 2005
- Multi purpose complex: 15,643 sqm Retail / 9,691 sqm Offices spread over 5 blocs
- Occupancy 83% at 31/12/2011. Over 95% by 30/06/2012
- Commercial repositioning completed \rightarrow mature asset
- Fair value of € 49.3 Mio at 31/12/2011. Implicit yield 7.9% on offices 6.50% on retail
- Exit target: 2013



EQUITY STAKE INVESTMENTS: CONFERENCE CENTERS

3. Conference Centers (Dolce Hotels)

- Equity stake: 49% with 2 family offices
- Two assets: Dolce La Hulpe (Brussels) : 35,977 sqm ; reconstruction 2007; green label Dolce Chantilly (Paris): 17,000 sqm; renovation 2008
 - 15 years Management contract with US operator Dolce 10 years to go
 - At Brussels, 4,000 sqm offices let to Swift (termination 2013)
- Banimmo and investors run operating risk. Banimmo is asset manager for an annual fee of € 400K
- Trading performance: stabilized assets. Respective occupation rate : 60%, 63%

In '000 €	La Hulpe 2010	La Hulpe 2011	La Hulpe 2012E	Chantilly 2010	Chantilly 2011	Chantilly 2012E
Turnover	21,021	21,422	21,950	14,755	15,710	16,800
EBITDA	3,915	4,490	4,800	2,515	3,525	3,900
Rents	850	850	850	None	None	none

- Net bank debt amounts: Financial charge: DSCR (hotel):
 €45.5 Mio with an annual installment of € 3,750 K +/- € 2,000 K 1.51
- Valuation (Source Banque Degroof) Assumptions: Occupancy 65% ADR 2012 inflated: 134€ /136€ WACC: 8.75% ke: 13% EV Hotel (100%): € 120 Mio + office building: € 7 Mio



EQUITY STAKE INVESTMENTS: CITY MALL

4. Three large retail projects in City Mall

Verviers

- Covered shopping mall of 29,700 m² GLA with 1,150 parking spaces
- Catchment area: 350,000 consumers & 53,000 habitants
- Building permit suspended by Council of State
- Withdrawn by Minister of Territory .To be relaunched in October including remarks Council of State
- Possible construction start date: Q2 2013 40 months
- Support of local and Regional authorities

Namur

- Covered <u>Shopping mall of 22,500 m² GLA</u> with 1,000 parking spaces
- Catchment area: 350,000 consumers & 108,000 habitants
- In the city center, next to the central railway
- PRU plan launched by City of Namur
- Building permit Q2 2013 and construction 25 months
- Support of local and Regional authorities
- Charleroi
 - Acquisition of nearly 7 hectares located on the "Charleroi Expo" site
 - Nearly 7 hectares non built in front of City House Excellent public accesses
 - Catchment area: 650,000 consumers & 200,000 habitants
 - Talks postponed after municipal elections (October 2012)
 - City preference for a multifunctional project including

 Retail:
 +/- 45,000 sqm

 Residential:
 +/- 10,000 sqm

 Offices:
 +/- 30,000 sqm

 Hotel
 t.b.d.

 Parkings:
 3,000 units











EQUITY STAKE INVESTMENTS: CITY MALL (CONTINUED)

Financial Framework

- Equity stake: 42.5% Economical stake: 38.25%
- Co-control with Huon partner. Previously Foruminvest Belgium managing director.
- Team dedicated thru specific entity CMM (City Mall Management). Entity aside.
- Total investment of € 54 Mio
 - Split: € 19 Mio Equity

€ 35 Mio Mezzanine Financing (8%)

Equity price is allocated to the 3 projects based on building area

Base 100%	Verviers	Namur	Charleroi *	
	€ 423 sqm	€ 503 sqm	€ 593 sqm	

* Retail area only

- Targeted average rent/sqm parkings included : € 450 € 500/sqm
- Market cap yields on shopping centers: <6%
- Estimated fully loaded cost per retail sqm until completion

Base 100%	Verviers	Namur	Charleroi
	€ 5,900 sqm	€ 5,900 sqm	not definable yet

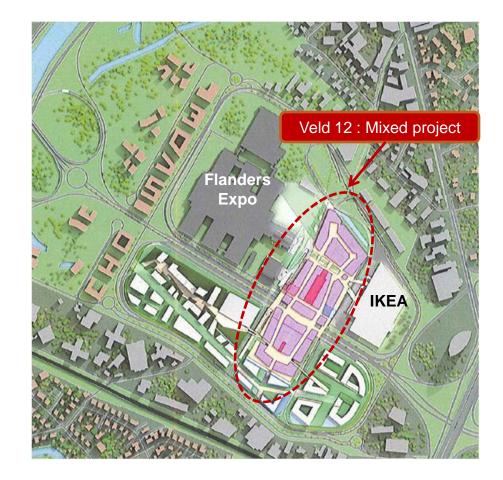


EQUITY STAKE INVESTMENTS: THE LOOP

5. The Loop

 Banimmo has a participation of 25% in Grondbank The Loop, owner of the land

- Development of a mixed project on <u>Veld 12</u> anchored by a retail complex (Design Outlet Factory)
 - Constructible area of +/- 100,000 m² made of a.o
 - Retail (+/-35,000 m²)
 - Offices (+/-20,000 m²)
 - Leisure (+/-15-40.000 m²)
 - Pre-development phase under way with a specialised operator in view of a joint offer in order to acquire the land





EQUITY STAKE INVESTMENTS: BUILT-TO-SUIT CHARLEROI

6. Built to suit in Charleroi

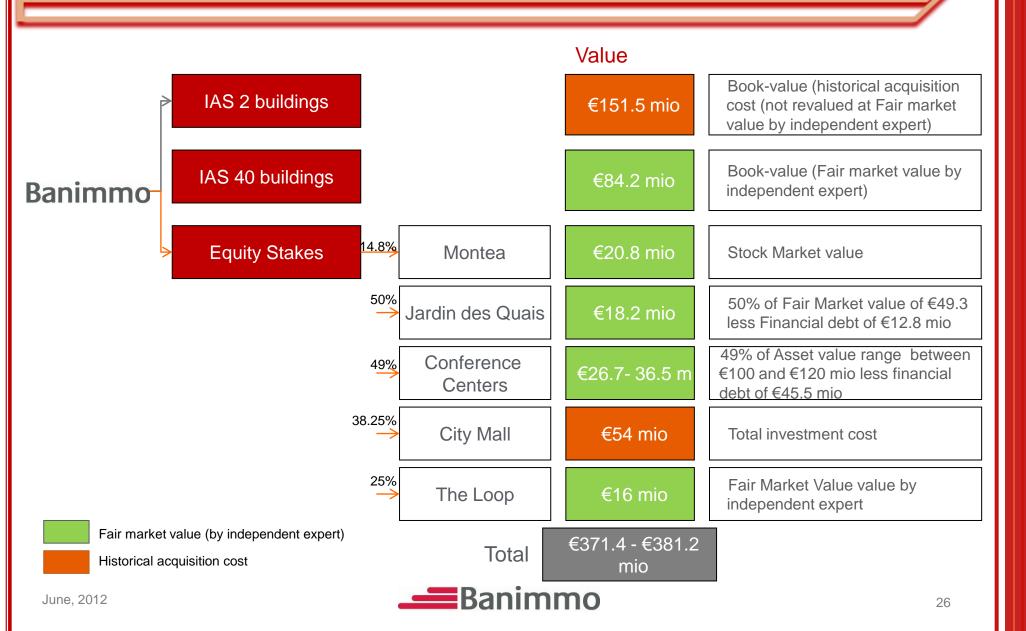
- Built to suit in Charleroi for +/- 8,000 sqm 75 parkings
- Land belonged to a third party who teamed up with Banimmo
- Leased 15 years firm with financial institution
- ERV: 156€/sqm
- Sustainable building: target E60
- Production cost/sqm: € 2,077/sqm (land included)
- Exit 2015








SUM OF THE PARTS



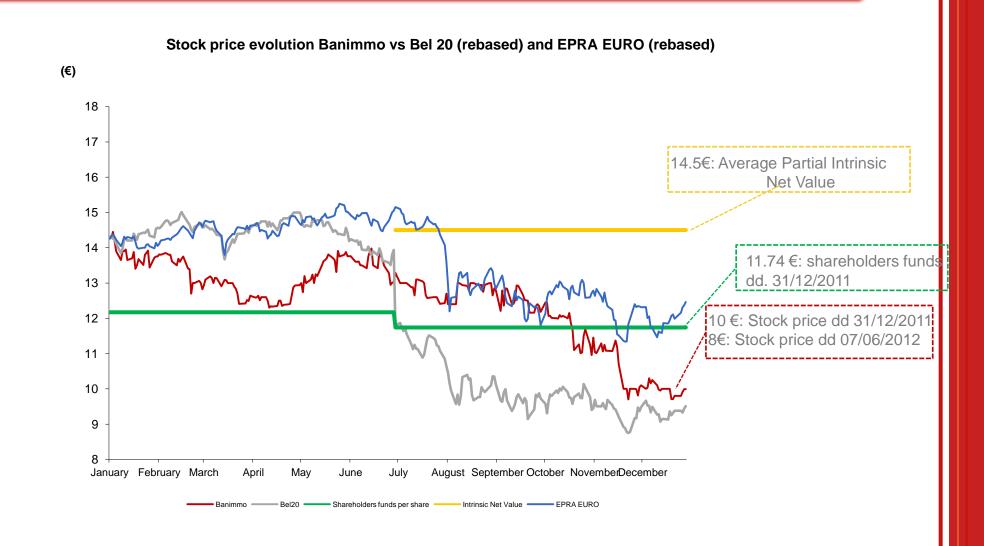
SUM OF THE PARTS (CONTINUED)



This computed Net Intrinsic Value is only a partial Intrinsic Value as more than 50% of the total asset value (IAS 2 buildings and City Mall) is valued at historical acquisition cost and not at Fair Market value by an independent expert



BANIMMO'S STOCK PRICE STANDS WELL BELOW NIV





AGENDA

Business model

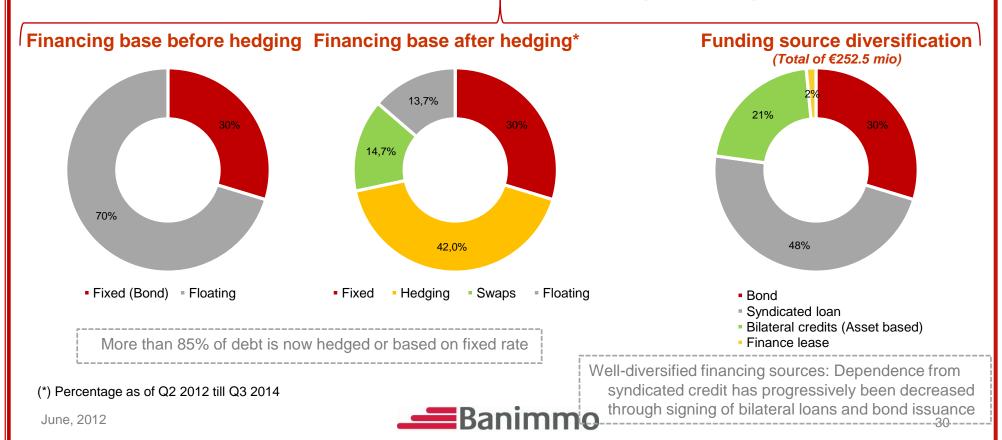
Focus on sustainable dool
 Portfolio description and luit
 Financial management
 Forecasts and goals for 2012

luation

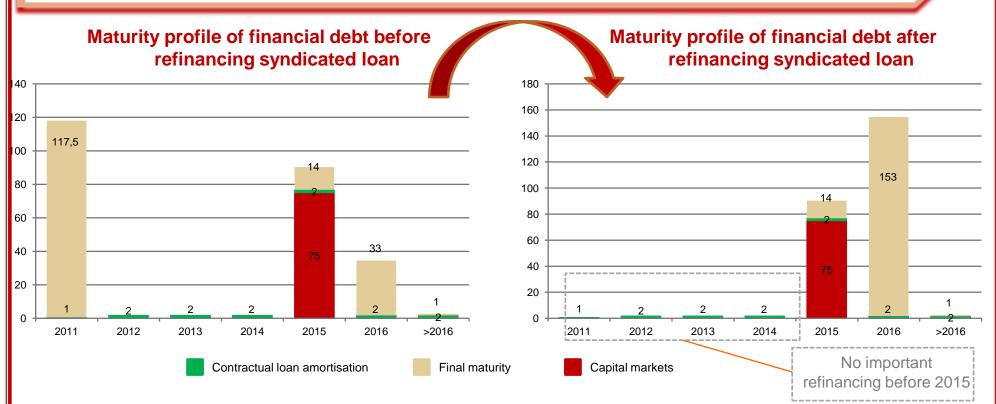
FINANCIAL MANAGEMENT

Key ratios	31/12/2010	30/06/2011	31/12/2011
Net debt (€ mio)	242.5	216.0	211.0
Net debt/shareholders equity	1.77	1.56	1.58
Fin debt/Total assets	60.0%	56.7%	57.5%

We wanted and obtained a well diversified and hedged funding structure



NEW CLUB DEAL AVOIDS REFINANCING RISK BEFORE 2015



- Exit of existing syndicated loan (4 banks) into a club deal with two banks (ING-KBC):
 - Duration of 5 years (till 09/2016)
 - Nominal amount of € 120 mio
 - Revolving type with LTV ratio of 65%
- Average cost of debt 2011:
 - 5.01% (hedging instruments included) versus 4.5% in 2010 (still important impact of Floor of €50 mio @ 4.35% till Q1 2012)



AGENDA

Business model

Focus on sustainable do
 Portfolio description ar lu
 Financial management
 Forecasts and goals for 2012

luation

FORECASTS AND GOALS FOR 2012

- Accelerate disposals of assets acquired before 2007 (before asset value deflation) to position Banimmo on new acquisition opportunities at present (lower) market prices
- Total sale objective of up to €80 mio
- Montea
 - Sale of shares realized in H1 2011 has allowed Banimmo to go back to its initial holding level
 - Remains important participation and no further share sales is planned in the near term
- Pipeline of "built to suit" products in discussion
- Increasing opportunities to reposition aging assets and conversion into "sustainable" assets
- Positive outlook for improvement of existing vacancy for Alma Court and Diamond buildings: occupancy of IAS 40 portfolio could increase to 86% instead of 79%, representing additional rental income of 600 K€
- Focus on retail will persist:
 - Less vacancy on Retail compared to Offices and attractive investment segment currently sought by investors
 - The Loop: breakthrough on this retail development opportunity after signing of partnership agreement (+/- 35,000 m² retail)
 - Important pipeline of Banimmo France: Due diligence for retail acquisition of 5.200 m² ongoing







Turning obsolescence into sustainable excellence

www.banimmo.be

